



Including 61850 Edition

A Real-time Protocol Analyser

Version 3.0

...accurate Analysis, better decisions, faster results

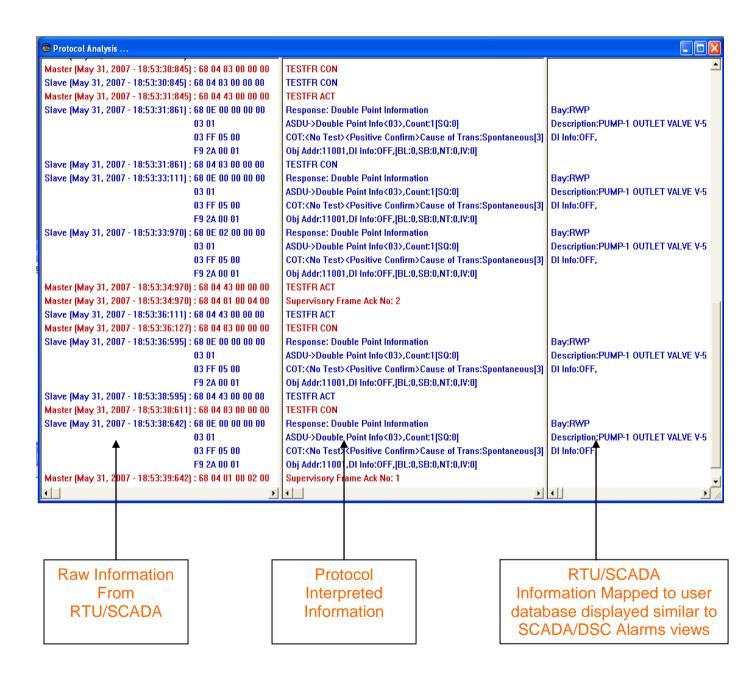
By ... TECHNICS INFOSOLUTIONS PVT. LTD.

4648/21, Sedhumal Building, Darya Ganj, New Delhi-110002. (INDIA)

Email ID: - info@technicsonline.com Website: - www.technics-india.com



RPA 2004: Sample View





RPA 2004: Introduction

RPA 2004 is a state-of-the-art solution designed for reliable & precise SCADA protocol analysis and simulation. Designed for Electrical Professionals as users, RPA does not require specific Protocol Knowledge. RPA is developed using latest technologies, which helps to integrate SCADA/DCS database into analyser resulting in faster analysis. RPA 2004 is a full-featured protocol test unit that provides the user with a powerful and flexible tool for testing and monitoring of SCADA system (including SCADA Master and SCADA RTUs/IEDs). Advanced features like integration with MS Excel for Reports Generation and refined Graphical User Interface (specifically designed considering Electrical professionals as users) allows faster and accurate diagnosing of communication problems. RPA is available in two variations:

✓ RPA 2004 Professional: Righly featured analysis and simulation covering all protoocl related activites. This variation is developed for End Users, Utilities and Onsite Testing Activities

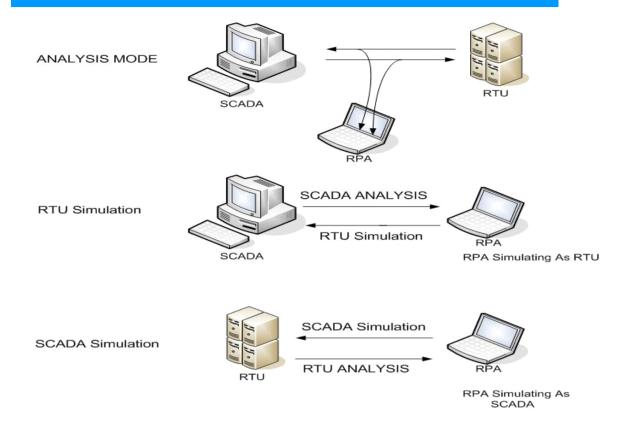
RPA 2004: Operating Modes

Three modes of operating are supported by RPA.

- ✓ Monitor Mode: In this mode RPA monitor the communication between SCADA and other end device. Interpreted message is displayed for both.
- ✓ RTU Simulation Mode: This allows RPA to act as RTU for Master SCADA Station. Convenient user database mapped set-up menus allow the user to specify points to Simulate. Similar SCADA like displays, with possibility to define sequence of points to be simulated in order to make simulation representing real world senarios.
- ✓ SCADA Simulation Mode: This allows RPA to act as SCADA for testing the RTUs, Gateways and other remote end systems. Easy to configure simulation templates and possibility to define the sequence of simulation are key features of this mode.



RPA 2004: Operating Modes



RPA 2004: Protocol Support

Protocol	SCADA Mode	RTU Mode	Analysis Mode
IEC 60870 – 5 -101	•	•	•
IEC 60870 – 5 -103	•	•	•
IEC 60870 – 5 -104	•	•	•
MODBUS RTU	•	•	•
MODBUS ASCII	•	•	•
MODBUS TCP	•	•	•
DNP 3	•	•	•
IEC 61850	•	•	•
HNZ (Under Development)	•	•	•
Profibus DP (Under Development)	•	•	•



RPA 2004: Product Features

- ✓ Full featured Protocol Simulation and Analysis.
- ✓ Full Compatibility with Industry standard Protocols
- ✓ Simulation of Multiple SCADA/ RTUs/IEDs
- ✓ History Logging.
 - » Database Mapped Analysed Data with Time Stamping
 - » Protocol Mapped Analysed Data with Time Stamping
 - » RAW Data with Time Stamping
 - » All communication and protocol related communication errors with time stamping
- ✓ Status Indication Showing Success and Failure of Messages.
- ✓ Reporting is the one of the highlights of RPA. Supports direct report generation in Microsoft® EXCEL® showing:
 - » Time Tagged Raw Data
 - » Time Tagged Protocol Analysed Data
 - » Time Tagged Raw Data Databased Mapped Data
 - » Failure Analysis Reports
- ✓ Full integration of With SCADA/RTU Data Base, helping in faster and accurate simulation and analysis. Supported File Formats for Database imports
 - » TEXT
 - » EXCEL/WORD
 - » BINARY / XML
- ✓ RPA records all the protocol related statistics that facilitates continuous monitoring. Following counters are provided:
 - » Total Message Sent / Received
 - » Parity Errors
 - » Framing Errors
 - » Protocol Errors

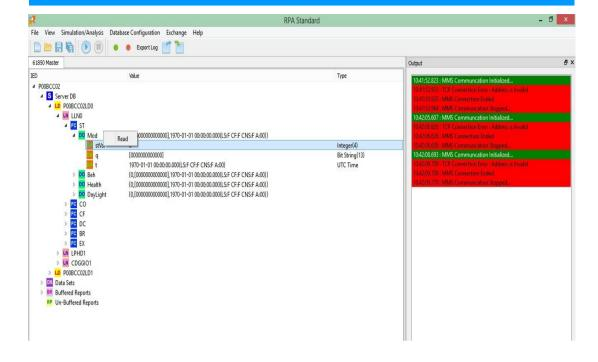


RPA 2004: Feature Chart

Features	RPA 2004 Professional
Simulation Type	FIOIESSIOIIAI
Monitor Mode	•
RTU Mode	•
SCADA Simulation Mode	•
Multiple SCADA/RTU's/IED's	•
Report Archiving	
Logging with Time stamping	•
Fault analysis report	•
Report Format	
• EXCEL	•
Main Displays	
Raw data	•
Protocol Interpretation	•
Database Interpretation	•
Parameter setup	•
Database Import	•
Simulation setup	•
Error Reporting	
No. of Master/Slave Messages	•
No. of Master/Slave Correct Messages	•
No. of Master/Slave Port/Hardware Messages	•
No. of Master/Slave Other Error Messages	•



RPA 2004: 61850 Sample View



RPA 2004: IEC 61850 Client

- ✓ Import ICD /CID /SCL File
- ✓ Simulation / Interface with Upto 1000 IEDs Simultaneously
- ✓ Subscribe to Control Blocks
 - Buffered Reports Indexed / Non Indexed
 - Un Buffered Reports Indexed / Non Indexed
 - GOOSE Block
- ✓ Dreate Dynamic Datasets in IEDs
- ✓ Cyclic Messages:
 - General Interogation / Time Synch
 - Read Nodes
- ✓ Control Comands / Write Operations
- √ Logs / File Services
- ✓ Colour Coded Definitions to highlight the changes in values received during reports for easy identification of change in data.



RPA 2004: IEC 61850 Server

- ✓ ICD /CID /SCL File: Import / Create
- ✓ Interface with Upto 4 IEC 61850 Clients Simultaneously
- ✓ Control Blocks Implementation
 - o Buffered Reports Indexed / Non Indexed
 - o Un Buffered Reports Indexed / Non Indexed
 - o GOOSE Block
- ✓ Support for Dynamic Datasets creation
- ✓ Suport Read / Write MMS
- √ Logs / File Services
- ✓ Interated IED Browser
 - View Nodes
 - Simulation from Bowser



RPA 2004: Partial Client List

Customer Name	End User Company Name	Quantity
ALSTOM T & D Systems LTD, Noida	Sasaram, PGCIL	1
AREVA T & D Systems India Ltd, Noida	Salakati, PGCIL	1
Larsen and Toubro Limited, Chennai	NPCIL, Tarapur	2
Bharat Heavy Electricals Limited, Hyderabad	BHEL R & D, Hyderabad	8
Protocol Automation	BHEL R & D, Bangalore	5
AREVA T & D Systems India Ltd, Noida	AREVA R & D	4
AREVA T & D Systems India Ltd, Noida	Jammu, PGCIL	3
SP Paryavaran Pvt. Ltd.	MES, India	1
AREVA T & D India Ltd, Noida	Meghalaya, PGCIL	2
IPS Automation, India	PEPSI Co.	1
Honeywell India	PGCIL, Vijayawada	2
AREVA T&D	Various Projects	12
Chemtrol	PGCIL	1
CDAC	Internal	1
ALSTOM T & D INDIA LTD., NOIDA	PGCIL (NTAMC Project)	200